

OKLAHOMA HORSE RACING COMMISSION
STATISTICAL REPORT OF OPERATIONS
REMINGTON PARK – THOROUGHBRED RACE MEETING
AUGUST 2, 2007 THROUGH DECEMBER 1, 2007

Jeff A. McMahan State Auditor and Inspector

January 29, 2008

TO THE MEMBERS OF THE OKLAHOMA HORSE RACING COMMISSION

Transmitted herewith is the Statistical Report of Operations for Remington Park – Thoroughbred Race Meeting August 2, 2007 through December 1, 2007, which is the result of our monitoring and data accumulation.

We wish to take this opportunity to express our appreciation for the assistance and cooperation extended to our office during this time.

The Office of the State Auditor and Inspector is committed to serve the public interest by providing independent oversight and to issue reports that serve as a management tool to the state to ensure a government which is accountable to the people of the State of Oklahoma.

Sincerely,

FOR JEFF A. McMAHAN State Auditor and Inspector

Michelle R. Day, Esq. Deputy State Auditor

Ulichul R. Day

OKLAHOMA HORSE RACING COMMISSION STATISTICAL REPORT OF OPERATIONS REMINGTON PARK – THOROUGHBRED RACE MEETING AUGUST 2, 2007 THROUGH DECEMBER 1, 2007

TABLE OF CONTENTS

	Page
STATE AUDITOR AND INSPECTOR LETTER	ii
INTRODUCTORY COMMENTS	iii
DISTRIBUTION SUMMARY OF NET WAGERED	2
DISTRIBUTION SUMMARY OF NET WAGERED - LIVE DAYS	3
DISTRIBUTION SUMMARY OF NET WAGERED - SIMULCAST DAYS	4
DISTRIBUTION SUMMARY OF NET WAGERED - GUEST FACILITIES	5
NET WAGERED BY POOL	6
NET WAGERED BY BREED	7
NUMBER OF RACES BY BREED	8
OTHER STATISTICAL INFORMATION	9
PRIOR YEAR COMPARISON OF DISTRIBUTION SUMMARY OF NET WAGERED	10
PRIOR YEAR COMPARISON OF NET WAGERED BY POOL	11
PRIOR YEAR COMPARISON OF NET WAGERED BY BREED	12
PRIOR YEAR COMPARISON OF NUMBER OF RACES BY BREED	13
PRIOR YEAR COMPARISON OF OTHER STATISTICAL INFORMATION	14
ENDNOTES	15
Appendix	16



Jeff A. McMahan State Auditor and Inspector

TO THE MEMBERS OF THE OKLAHOMA HORSE RACING COMMISSION

We compiled the information presented in this report from the statistical data obtained from the American Tote Company located at Remington Park for the Thoroughbred Race Meeting for August 2, 2007 through December 1, 2007.

We were not engaged to perform an audit in accordance with generally accepted auditing standards, the objective of which would be the expression of an opinion on specified elements or accounts. Accordingly, we do not express such an opinion. This report relates only to the procedures specified above and does not extend to any financial statements of the racetracks taken as a whole.

In planning and performing these procedures, we considered the internal control structure of the pari-mutuel departments; however, our procedures were substantially less in scope than the procedures we would have applied if we had been engaged to express an opinion on the internal control. Accordingly, we do not express an opinion on their internal control structure.

Sincerely,

FOR JEFF A. McMAHAN State Auditor and Inspector

Michelle R. Day, Esq. Deputy State Auditor

January 14, 2008

INTRODUCTORY COMMENTS

Statistical data and information contained herein are for presentation purposes only. Summations may differ due to rounding.

Statistical data compiled for this report is presented as a summary of wagers (handle), distribution of fees, commissions, and purses for each race meeting by association or fair. This compilation of statistical data does not purport to replace any association or independent auditor's end-of-meet conclusions.

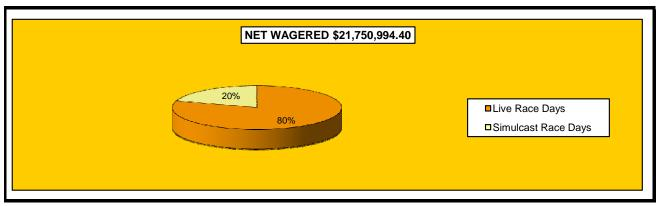
Data contained in this report was compiled from the American Tote Company located at Remington Park.

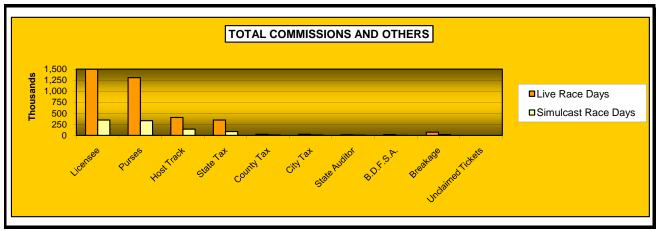
Reference notes behind titles (See Note) indicate clarifying data in the Endnotes of this report.

A glossary of report terms, titles, and headings can be found in the Appendix.

OKLAHOMA HORSE RACING COMMISSION STATISTICAL REPORT OF OPERATIONS REMINGTON PARK - THOROUGHBRED RACE MEETING DISTRIBUTION SUMMARY OF NET WAGERED AUGUST 2, 2007 THROUGH DECEMBER 1, 2007

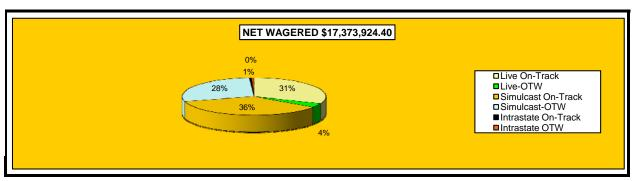
	Live Days	Simulcast Days	Total	Guest Facilities (See Note 1)	Grand Total
NET WAGERED	\$17,373,924.40	\$4,377,070.00	\$21,750,994.40	\$39,431,200.91	\$61,182,195.31
COMMISSIONS:					
Licensee	1,496,952.84	345,547.39	1,842,500.23	626,817.25	2,469,317.48
Purses	1,306,689.03	332,749.65	1,639,438.68	451,413.50	2,090,852.18
Host Track	405,679.31	141,142.13	546,821.44	0.00	546,821.44
State Tax	347,478.48	87,541.34	435,019.82	112,683.03	547,702.85
County Tax (See Note 4)	25,239.60	11,446.52	36,686.12	0.00	36,686.12
City Tax (See Note 4)	25,239.60	11,446.52	36,686.12	0.00	36,686.12
State Auditor	11,868.17	4,357.32	16,225.49	0.00	16,225.49
Breeding Development Fund					
Special Account (B.D.F.S.A.)	17,287.11	67.74	17,354.85	18,743.19	36,098.04
OTHERS:					
Breakage	71,312.42	16,295.43	87,607.85	0.00	87,607.85
Unclaimed Tickets (See Note 3)	0.00	0.00	0.00	0.00	0.00
TOTAL COMMISSIONS					
AND OTHERS:	3,707,746.56	950,594.04	4,658,340.60	\$1,209,656.97	\$5,867,997.57
NET PAID TO THE PUBLIC	\$13,666,177.84	\$3,426,475.96	\$17,092,653.80		

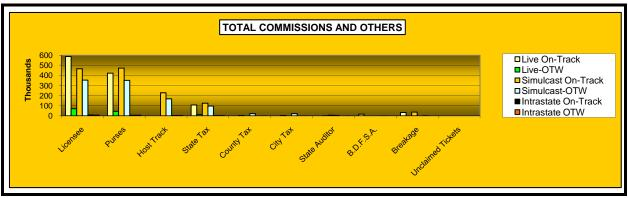




OKLAHOMA HORSE RACING COMMISSION STATISTICAL REPORT OF OPERATIONS REMINGTON PARK - THOROUGHBRED RACE MEETING DISTRIBUTION SUMMARY OF NET WAGERED-LIVE DAYS AUGUST 2, 2007 THROUGH DECEMBER 1, 2007

			Live D	ays			
	Live	Э	Simu	cast	Intras	tate	Grand
	On-Track	OTW	On-Track	OTW	On-Track	OTW	Total
NET WAGERED	\$5,407,585.00	\$633,268.20	\$6,259,369.40	\$4,882,357.10	\$98,170.10	\$93,174.60	\$17,373,924.40
COMMISSIONS:							
Licensee	588,263.68	71,077.42	466,972.01	354,296.15	8,796.82	7,546.76	1,496,952.84
Purses	422,912.44	45,583.89	473,231.41	351,666.40	6,565.16	6,729.73	1,306,689.03
Host Track	0.00	0.00	229,194.19	168,831.34	3,926.80	3,726.98	405,679.31
State Tax	108,151.70	12,665.36	125,187.37	97,647.16	1,963.40	1,863.49	347,478.48
County Tax	0.00	2,849.71	0.00	21,970.61	0.00	419.29	25,239.60
City Tax	0.00	2,849.71	0.00	21,970.61	0.00	419.29	25,239.60
State Auditor	0.00	633.27	6,259.37	4,882.36	0.00	93.17	11,868.17
Breeding Development Fund							
Special Account (B.D.F.S.A.)	16,984.08	0.00	0.00	0.00	303.03	0.00	17,287.11
OTHERS:							
Breakage	33,460.02	0.00	37,017.76	0.00	834.64	0.00	71,312.42
Unclaimed Tickets	0.00	0.00	0.00	0.00	0.00	0.00	0.00
TOTAL COMMISSIONS							
AND OTHERS:	\$1,169,771.92	\$135,659.35	\$1,337,862.11	\$1,021,264.62	\$22,389.85	\$20,798.71	\$3,707,746.56
NET PAID TO THE PUBLIC	\$4,237,813.08	\$497,608.85	\$4,921,507.29	\$3,861,092.48	\$75,780.25	\$72,375.89	\$13,666,177.84

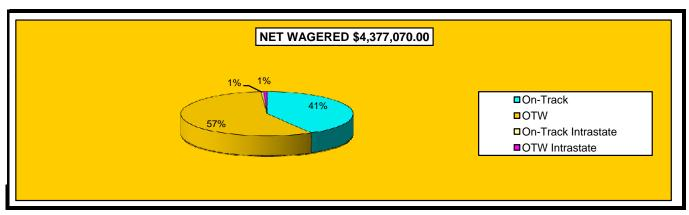


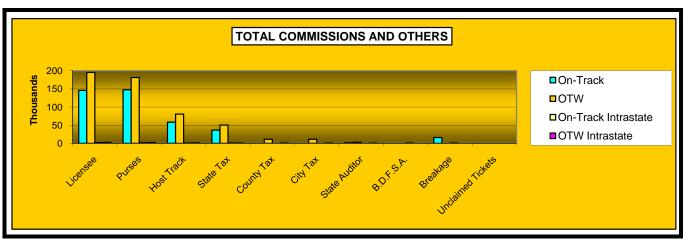


OKLAHOMA HORSE RACING COMMISSION STATISTICAL REPORT OF OPERATIONS

REMINGTON PARK - THOROUGHBRED RACE MEETING DISTRIBUTION SUMMARY OF NET WAGERED-SIMULCAST DAYS AUGUST 2, 2007 THROUGH DECEMBER 1, 2007

		Simulcast	Days		
	Simulca	st	Intrastat	е	Grand
	On-Track	OTW	On-Track	OTW	Total
NET WAGERED	\$1,813,647.95	\$2,513,916.35	\$19,750.60	\$29,755.10	\$4,377,070.00
COMMISSIONS:					
Licensee	145,925.70	195,398.25	1,833.30	2,390.14	345,547.39
Purses	147,737.71	181,440.46	1,399.32	2,172.16	332,749.65
Host Track	58,396.49	80,765.42	790.02	1,190.20	141,142.13
State Tax	36,272.91	50,278.32	395.01	595.10	87,541.34
County Tax	0.00	11,312.62	0.00	133.90	11,446.52
City Tax	0.00	11,312.62	0.00	133.90	11,446.52
State Auditor	1,813.65	2,513.92	0.00	29.76	4,357.32
Breeding Development Fund					
Special Account (B.D.F.S.A.)	0.00	0.00	67.74	0.00	67.74
OTHERS:					
Breakage	16,099.31	0.00	196.12	0.00	16,295.43
Unclaimed Tickets	0.00	0.00	0.00	0.00	0.00
TOTAL COMMISSIONS					
AND OTHERS:	\$406,245.77	\$533,021.61	\$4,681.51	\$6,645.15	\$950,594.04
NET PAID TO THE PUBLIC	\$1,407,402.18	\$1,980,894.74	\$15,069.09	\$23,109.95	\$3,426,475.96

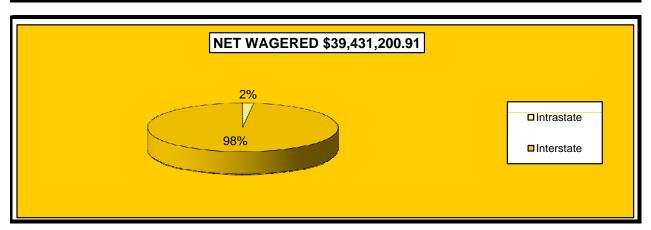


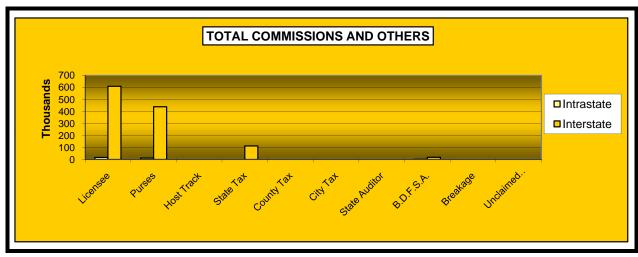


OKLAHOMA HORSE RACING COMMISSION STATISTICAL REPORT OF OPERATIONS

REMINGTON PARK - THOROUGHBRED RACE MEETING DISTRIBUTION SUMMARY OF NET WAGERED-GUEST FACILITIES AUGUST 2, 2007 THROUGH DECEMBER 1, 2007

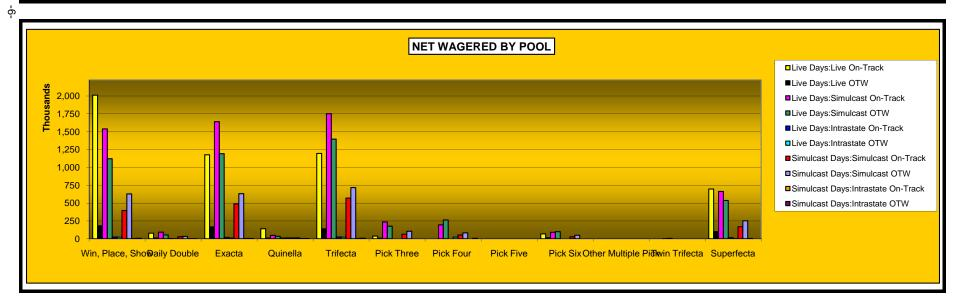
	Guest Fa (See N		Grand
	Intrastate	Interstate	Total
NET WAGERED	\$738,929.60	\$38,692,271.31	\$39,431,200.91
COMMISSIONS:			
Licensee	16,838.43	609,978.82	626,817.25
Purses	12,200.81	439,212.69	451,413.50
Host Track	0.00	0.00	0.00
State Tax	0.00	112,683.03	112,683.03
County Tax	0.00	0.00	0.00
City Tax	0.00	0.00	0.00
State Auditor	0.00	0.00	0.00
Breeding Development Fund			
Special Account (B.D.F.S.A.)	517.95	18,225.24	18,743.19
OTHERS:			
Breakage	0.00	0.00	0.00
Unclaimed Tickets	0.00	0.00	0.00
TOTAL COMMISSIONS AND OTHERS:	\$29,557.19	\$1,180,099.78	\$1,209,656.97





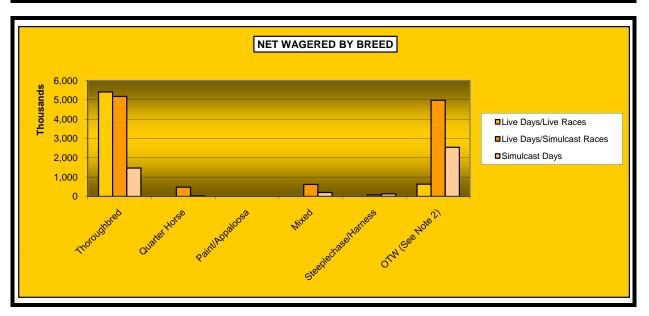
OKLAHOMA HORSE RACING COMMISSION STATISTICAL REPORT OF OPERATIONS REMINGTON PARK - THOROUGHBRED RACE MEETING NET WAGERED BY POOL AUGUST 2, 2007 THROUGH DECEMBER 1, 2007

			Live I	Days				Simulca	st Days				
	Live Ra	aces	Simulcas	t Races	Intrast	ate	Simulcas	st Races	Intras	tate	Tot	al	Grand
	On-Track	OTW	On-Track	OTW	On-Track	OTW	On-Track	OTW	On-Track	OTW	On-Track	OTW	Total
Win, Place, Show	\$2,010,772	\$181,931	\$1,539,100	\$1,121,952	\$24,940	\$22,102	\$397,180	\$628,080	\$3,335	\$6,666	\$3,975,327	\$1,960,731	\$5,936,058
Daily Double	79,002	10,778	93,149	54,230	684	135	28,997	33,228	144	162	201,976	98,533	300,509
Exacta	1,176,878	167,007	1,640,806	1,192,300	20,217	11,466	488,970	632,120	3,300	4,210	3,330,171	2,007,103	5,337,274
Quinella	141,688	10,411	47,993	35,339	10,303	12,094	12,509	13,191	2,052	3,803	214,545	74,838	289,383
Trifecta	1,195,542	140,083	1,752,786	1,395,511	25,705	22,994	569,870	717,624	5,804	7,610	3,549,707	2,283,822	5,833,529
Pick Three	38,301	9,061	236,208	176,738	0	0	64,232	105,875	0	0	338,741	291,674	630,415
Pick Four	0	0	195,181	263,885		24,086	53,718	82,433	0	7,304	248,899	377,708	626,607
Pick Five	0	0	0	0	0	0	0	0	0	0	0	0	0
Pick Six	68,175	14,597	90,369	99,972	0	0	27,908	48,893	0	0	186,452	163,462	349,914
Other Multiple Pick	0	0	0	0	0	0	0	0	0	0	0	0	0
Twin Trifecta	0	0	2	5,967	0	0	0	0	0	0	2	5,967	5,969
Superfecta	697,227	99,400	663,775	536,463	16,321	298	170,265	252,472	5,116	0	1,552,704	888,634	2,441,337
NET WAGERED	\$5,407,585	\$633,268	\$6,259,369	\$4,882,357	\$98,170	\$93,175	\$1,813,648	\$2,513,916	\$19,751	\$29,755	\$13,598,523	\$8,152,471	\$21,750,994



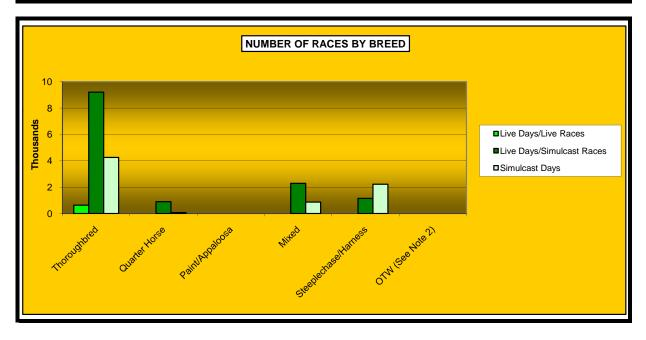
OKLAHOMA HORSE RACING COMMISSION STATISTICAL REPORT OF OPERATIONS REMINGTON PARK - THOROUGHBRED RACE MEETING NET WAGERED BY BREED AUGUST 2, 2007 THROUGH DECEMBER 1, 2007

	Live Days Live Simulcast Races Races		Simulcast Days	Total Live Races	Total Simulcast Races	Grand Total
Thoroughbred	\$5,407,585	\$5,175,546	\$1,470,148	\$5,407,585	\$6,645,694	\$12,053,279
Quarter Horse	0	479,174	26,797	0	505,971	505,971
Paint/Appaloosa	0	0	0	0	0	0
Mixed	0	620,236	203,324	0	823,561	823,561
Steeplechase/Harness	0	82,584	133,129	0	215,713	215,713
OTW (See Note 2)	633,268	4,975,532	2,543,671	633,268	7,519,203	8,152,471
NET WAGERED	\$6,040,853	\$11,333,071	\$4,377,070	\$6,040,853	\$15,710,141	\$21,750,994



OKLAHOMA HORSE RACING COMMISSION STATISTICAL REPORT OF OPERATIONS REMINGTON PARK - THOROUGHBRED RACE MEETING NUMBER OF RACES BY BREED AUGUST 2, 2007 THROUGH DECEMBER 1, 2007

	Live	Days Simulcast	Simulcast	Total Live	Total Simulcast	Grand
	Races	Races	Days	Races	Races	Total
Thoroughbred	632	9,207	4,257	632	13,464	14,096
Quarter Horse	0	902	74	0	976	976
Paint/Appaloosa	0	0	0	0	0	0
Mixed	0	2,291	866	0	3,157	3,157
Steeplechase/Harness	0	1,150	2,222	0	3,372	3,372
OTW (See Note 2)	0	0	0	0	0	0
NET WAGERED	632	13,550	7,419	632	20,969	21,601

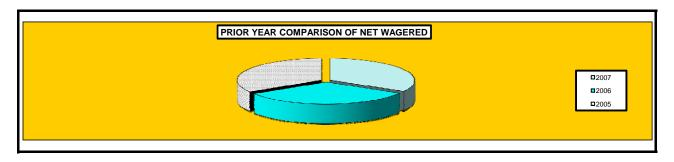


OKLAHOMA HORSE RACING COMMISSION STATISTICAL REPORT OF OPERATIONS REMINGTON PARK - THOROUGHBRED RACE MEETING OTHER STATISTICAL INFORMATION AUGUST 2, 2007 THROUGH DECEMBER 1, 2007

	Live Days (See Note 5)	Simulcast Days (See Note 5)	Race Meeting Totals/Averages
Net Wagered	\$17,373,924.40	\$4,377,070.00	\$21,750,994.40
Attendance	401,531.00	156,565.00	558,096.00
Average Daily Attendance	5,819.29	2,899.35	4,537.37
Number of Race Days	69.00	54.00	123.00
Average Daily Handle	251,796.01	81,056.85	176,837.35
Average Daily Wagered Per Capita	43.27	27.96	38.97
LIVE RACES			
Average Wagered Per Race: Thoroughbred Quarter Horse Paint/Appaloosa Mixed Steeplechase/Harness OTW	8,556.31 0.00 0.00 0.00 0.00 1,002.01	0.00 0.00 0.00 0.00 0.00 0.00	8,556.31 0.00 0.00 0.00 0.00 1,002.01
Average Races Per Day Thoroughbred Quarter Horse Paint/Appaloosa Mixed Steeplechase/Harness OTW	9.16 0.00 0.00 0.00 0.00 9.16	0.00 0.00 0.00 0.00 0.00 0.00	9.16 0.00 0.00 0.00 0.00 9.16
SIMULCAST RACES Average Wagered Per Race: Thoroughbred Quarter Horse Paint/Appaloosa Mixed Steeplechase/Harness OTW	562.13 531.23 0.00 270.73 71.81 367.20	345.35 362.12 0.00 234.79 59.91 342.86	493.59 518.41 0.00 260.87 63.97 358.59
Average Races Per Day Thoroughbred Quarter Horse Paint/Appaloosa Mixed Steeplechase/Harness OTW	133.43 13.07 0.00 33.20 16.67 196.38	78.83 1.37 0.00 16.04 41.15 137.39	109.46 7.93 0.00 25.67 27.41 170.48
Federal Income Tax Withheld	\$33,480.00	\$1,929.00	\$35,409.00
State Income Tax Withheld	\$7,556.00	\$435.00	\$7,991.00

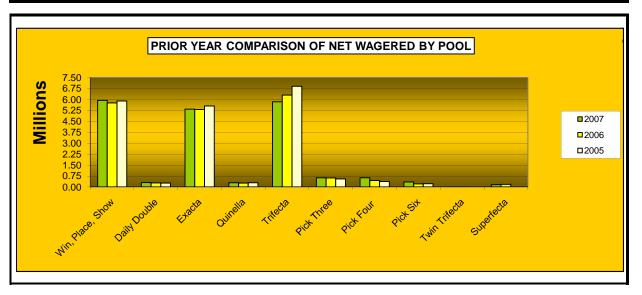
OKLAHOMA HORSE RACING COMMISSION STATISTICAL REPORT OF OPERATIONS REMINGTON PARK - THOROUGHBRED RACE MEETING PRIOR YEAR COMPARISON - DISTRIBUTION SUMMARY OF NET WAGERED AUGUST 2, 2007 THROUGH DECEMBER 1, 2007

	2007	2006	2005	2007 to 2006 Increase (Decrease)	% Change	2006 to 2005 increase (Decrease)	% Change
NET WAGERED	\$21,750,994.40	\$21,378,872.50	\$22,033,115.60	\$372,121.90	2%	(\$654,243.10)	-3%
COMMISSIONS:							
Licensee	2,469,317.48	2,673,508.92	2,426,596.80	(204,191.44)	-8%	246,912.12	10%
Purses	2,090,852.18	2,217,170.47	2,084,053.64	(126,318.29)	-6%	133,116.83	6%
Host Track	546,821.44	519,884.34	569,397.99	26,937.10	5%	(49,513.65)	-9%
State Tax	547,702.85	578,218.54	544,936.67	(30,515.69)	-5%	33,281.87	6%
County Tax (See Note 4)	36,686.12	34,952.27	34,340.57	1,733.85	5%	611.70	2%
City Tax (See Note 4)	36,686.12	34,952.27	34,340.57	1,733.85	5%	611.70	2%
State Auditor	16,225.49	15,946.51	17,442.14	278.98	2%	(1,495.63)	-9%
Breeding Development Fund							
Special Account	36,098.04	42,568.08	32,080.29	(6,470.04)	-15%	10,487.79	33%
OTHERS:							
Breakage	87,607.85	96,036.43	103,305.44	(8,428.58)	-9%	(7,269.01)	-7%
Unclaimed Tickets	0.00	0.00	0.00	0.00	0%	0.00	0%
TOTAL COMMISSIONS AND							
OTHERS	5,867,997.57	6,213,237.83	5,846,494.10	(345,240.26)	-5.56%	\$366,743.73	6%
TOTAL COMMISSIONS							
RECEIVED FROM GUEST							
FACILITIES	1,209,656.97	1,615,993.37	711,906.47	(406,336.40)	-25.14%	904,086.90	127%
NET PAID TO THE PUBLIC	\$22,960,651.37	\$22,994,865.87	\$22,745,022.07	(\$34,214.50)	-0.15%	\$249,843.80	1%




OKLAHOMA HORSE RACING COMMISSION STATISTICAL REPORT OF OPERATIONS REMINGTON PARK - THOROUGHBRED RACE MEETING PRIOR YEAR COMPARISON - NET WAGERED BY POOL AUGUST 2, 2007 THROUGH DECEMBER 1, 2007

	2007	2006	2005	2007 to 2006 Increase (Decrease)	% Change	2006 to 2005 increase (Decrease)	% Change
Win, Place, Show	\$5,936,058	\$5,758,631	\$5,898,585	\$177,427	3%	(\$139,954)	-2%
						,	
Daily Double	300,509	282,540	270,807	17,969	6%	11,733	4%
Exacta	5,337,274	5,313,374	5,551,607	23,900	0%	(238,233)	-4%
Quinella	289,383	269,518	284,835	19,865	7%	(15,317)	-5%
Trifecta	5,833,529	6,301,962	6,897,384	(468,433)	-7%	(595,422)	-9%
Pick Three	630,415	623,190	558,700	7,225	1%	64,490	12%
Pick Four	626,607	443,723	377,800	182,884	41%	65,923	17%
Pick Five	0	0	0	0	0%	0	0%
Pick Six	349,914	218,933	224,421	130,981	60%	(5,488)	-2%
Other Multiple Pick	0	0	0	0	0%	0	0%
Twin Trifecta	5,969	225	1,778	5,744	2553%	(1,553)	-87%
Superfecta	2,441,337	2,166,777	1,967,198	274,560	13%	199,579	10%
NET WAGERED	\$21,750,994	\$21,378,873	\$22,033,115	\$372,122	2%	(\$654,243)	-3%



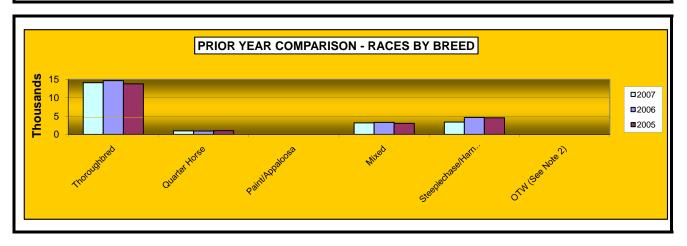
OKLAHOMA HORSE RACING COMMISSION STATISTICAL REPORT OF OPERATIONS REMINGTON PARK - THOROUGHBRED RACE MEETING PRIOR YEAR COMPARISON - NET WAGERED BY BREED AUGUST 2, 2007 THROUGH DECEMBER 1, 2007

	2007	2006	2005	2007 to 2006 Increase (Decrease)	% Change	2006 to 2005 increase (Decrease)	% Change
Thoroughbred	\$12,053,279	\$11,798,734	\$12,157,932	\$254,545	2%	(\$359,198)	-3%
Quarter Horse	505,971	648,578	922,965	(142,607)	-22%	(274,388)	-30%
Paint/Appaloosa	0	0	0	0	100%	0	0%
Mixed	823,561	805,238	858,611	18,322	2%	(53,373)	-6%
Steeplechase/Harness	215,713	359,152	462,370	(143,439)	-40%	(103,219)	-22%
OTW (See Note 2)	8,152,471	7,767,171	7,631,237	385,300	5%	135,934	2%
NET WAGERED	\$21,750,994	\$21,378,873	\$22,033,116	\$372,122	2%	(\$654,243)	-3%



OKLAHOMA HORSE RACING COMMISSION STATISTICAL REPORT OF OPERATIONS REMINGTON PARK - THOROUGHBRED RACE MEETING PRIOR YEAR COMPARISON - NUMBER OF RACES BY BREED AUGUST 2, 2007 THROUGH DECEMBER 1, 2007

	2007	2006	2005	2007 to 2006 Increase (Decrease)	% Change	2006 to 2005 increase (Decrease)	% Change
Thoroughbred	14,096	14,687	13,809	(591)	-4%	878	69
Quarter Horse	976	921	997	55	6%	(76)	-89
Paint/Appaloosa	0	0	0	0	0%	0	09
Mixed	3,157	3,274	3,030	(117)	-4%	244	89
Steeplechase/Harness	3,372	4,630	4,550	(1,258)	-27%	80	29
OTW (See Note 2)	0	0	0	0	0%	0	09
NET WAGERED	21,601	23,512	22,386	(1,911)	-8%	1126	59



OKLAHOMA HORSE RACING COMMISSION STATISTICAL REPORT OF OPERATIONS REMINGTON PARK - THOROUGHBRED RACE MEETING PRIOR YEAR COMPARISON - STATISTICAL INFORMATION AUGUST 2, 2007 THROUGH DECEMBER 1, 2007

	2007	2005	2005	2007 to 2006 Increase	%	2006 to 2005	%	
	2007	2006	2005	(Decrease)	% Change	increase (Decrease)	Change	
Net Wagered	\$21,750,994.40	\$21,378,872.50	\$22,033,115.60	\$372,121.90	1.74%	(\$654,243.10)	-2.97%	
Attendance	558,096.00	449,170.00	121,739.00	108,926.00	24.25%	327,431.00	268.96%	
Average Daily Attendance	4,537.37	3,839.06	1,541.00	698.31	18.19%	2,298.06	149.13%	
Number of Race Days	123.00	117.00	79.00	6.00	5.13%	38.00	48.10%	
Number of Live Days	69.00	68.00	66.00	1.00	1.47%	2.00	3.03%	
Average Daily Handle	\$176,837.35	\$182,725.41	\$278,900.20	(\$5,888.05)	-3.22%	(\$96,174.79)	-34.48%	
Average Daily Wagered Per Capita	\$38.97	\$47.60	\$180.99	(\$8.62)	-18.12%	(\$133.39)	-73.70%	
LIVE RACES Average Wagered Per Race: Thoroughbred Quarter Horse Paint/Appaloosa Mixed Steeplechase/Harness OTW	8,556.31 0.00 0.00 0.00 0.00 1,002.01	8,778.76 0.00 0.00 0.00 0.00 1,353.36	7,505.68 0.00 0.00 0.00 0.00 983.93	(222.45) 0.00 0.00 0.00 0.00 0.00 (351.35)	-2.53% 0.00% 0.00% 0.00% 0.00% -25.96%	1,273.08 0.00 0.00 0.00 0.00 369.43	16.96% 0.00% 0.00% 0.00% 0.00% 37.55%	
Average Races Per Day Thoroughbred Quarter Horse Paint/Appaloosa Mixed Steeplechase/Harness OTW	9.16 0.00 0.00 0.00 0.00 9.16	8.94 0.00 0.00 0.00 0.00 8.94	9.15 0.00 0.00 0.00 0.00 9.15	0.22 0.00 0.00 0.00 0.00 0.22	2.44% 0.00% 0.00% 0.00% 0.00% 2.44%	(0.21) 0.00 0.00 0.00 0.00 0.00 (0.21)	-2.30% 0.00% 0.00% 0.00% 0.00% -2.30%	
SIMULCAST RACES Average Wagered Per Race: Thoroughbred Quarter Horse Paint/Appaloosa Mixed Steeplechase/Harness OTW	493.59 518.41 0.00 260.87 63.97 358.59	458.93 704.21 0.00 245.95 77.57 303.19	577.40 925.74 0.00 283.37 101.62 323.06	34.66 (185.80) 0.00 14.92 (13.60) 55.39	7.55% -26.38% 0.00% 6.07% -17.53% 18.27%	(118.47) (221.53) 0.00 (37.42) (24.05) (19.87)	-20.52% -23.93% 0.00% -13.21% -23.67% -6.15%	
Average Races Per Day Thoroughbred Quarter Horse Paint/Appaloosa Mixed Steeplechase/Harness OTW	109.46 7.93 0.00 25.67 27.41 170.48	120.33 7.87 0.00 27.98 39.57 195.76	167.15 12.62 0.00 38.35 57.59 275.72	(10.87) 0.06 0.00 (2.32) (12.16) (25.28)	-9.03% 0.80% 0.00% -8.28% -30.72% -12.91%	(46.82) (4.75) 0.00 (10.37) (18.02) (79.96)	-28.01% -37.63% 0.00% -27.04% -31.29% -29.00%	
Federal Income Tax Withheld State Income Tax Withheld	\$35,409.00 \$7,991.00	\$195,293.80 \$11,692.50	\$46,572.00 \$7,443.00	(\$159,884.80) (\$3,701.50)	-81.87% -31.66%	\$148,721.80 \$4,249.50	319.34% 57.09%	
State income rax withheld	J \$7,991.00	φ11,092.50	φ1,443.00	(φο,/01.50)	-31.00%	φ 4 ,249.30	57.09%	

ENDNOTES

NOTE 1

Handle for guest facilities are not considered a part of the total net wagered. Intrastate guest commissions are also reported as a Host payment from another in-state racing facility.

Note 2

Wagers and number of races placed at OTW sites are not available by breed at this time.

NOTE 3

2007 unclaimed tickets will be reported in the year-end report for all tracks.

NOTE 4

City and County tax amounts represent both live and simulcast races.

NOTE 5

Race day number totals, net wagered and attendance is a compilation of on-track and OTW amounts. Therefore, care must be taken when interpreting and analyzing averages.

APPALOOSA HORSE RACING The form of horse racing in which each participating horse is an Appaloosa registered with the Appaloosa Horse Club or any successor organization and mounted by a Jockey.

ARABIAN HORSE RACING The form of horse racing in which each participating horse is an Arabian registered with the Arabian Horse Club Registry of America and approved by the Arabian Horse Racing Association of America or any successor organization, mounted by a Jockey, and engaged in races on the flat over a distance of not less then one-quarter (1/4) mile or more than four (4) miles.

ATTENDANCE Attendance at licensed Oklahoma wagering sites as reported by individual associations or fairs.

BREEDING DEVELOPMENT FUND SPECIAL ACCOUNT (B.D.F.S.A.) All monies received by the Commission for deposit in the fund as revenue received from commissions on exotic wagering as determined by Oklahoma Statutes.

BREAKAGE The odd cents by which the amount payable on each dollar wagered exceeds a multiple of ten cents.

COMMISSIONS Takeout or monies withheld from pari-mutuel wagering as prescribed by Oklahoma Statutes.

EXOTIC POOLS Means the total wagers under the pari-mutuel system on the finishing position of two or more horses on one race or on the finishing position on one or more horses for two or more races.

GUEST FACILITY An association authorized by the Commission to offer, sell, cash, redeem, or exchange pari-mutuel tickets on races being run at a host association.

HOST TRACK An association conducting a licensed pari-mutuel meeting from which authorized contests or entire performances are simulcast.

INTERSTATE Refers to between states, i.e. Wagering conducted by a betting system outside the State of Oklahoma on the results of one or more races running at an Oklahoma host association.

INTRASTATE Refers to within the State, i.e. the exchange of live racing programs between any Oklahoma racing associations for the purpose of wagering.

LICENSEE A pari-mutuel organization granted a license by the Oklahoma Horse Racing Commission to conduct pari-mutuel racing.

LOCAL TAX (CITY/COUNTY) Additional takeout designated for distribution to local municipalities. Local municipalities receive a distribution of total monies wagered at an off-track wagering facility as designated by law.

NET PAID TO PUBLIC Winnings from pari-mutuel wagers returned to the public.

NET WAGERED The Net Wagered column includes all common pool wagering accepted by Oklahoma organizational licenses on live and simulcast races.

OFF-TRACK WAGERING (OTW) Any organization licensee shall file with the Oklahoma Horse Racing Commission its plan to conduct pari-mutuel wagering at a facility or facilities located outside the organization licensee's racing enclosure.

OKLAHOMA BRED PROGRAM An accredited Oklahoma-Bred horse shall mean an Arabian, Appaloosa, Quarter, Paint, Pinto, Thoroughbred, and any other breed not otherwise specified in the Act, and which meets certain requirements.

ON-TRACK Refers to activity at the host track facility.

PAINT HORSE RACING The form of horse racing in which each participating horse is a Paint horse registered with the American Paint Horse Association or any successor organization and mounted by a Jockey.

PARI-MUTUEL A form of wagering on the outcome of horse races whereby wagers are placed into wagering pools; win, place, show, or other pools designating the finishing position of two or more horses in a race or races. When the outcome of the race or races has been declared official, wagers comprising each pool are distributed as winnings less the amounts retained as takeout: licensee, purses, host, etc.

PARI-MUTUEL SYSTEM OF WAGERING A form of wagering on the outcome of horse races in which those who wager purchase tickets of various denominations on a horse or horses.

PARI-MUTUEL TAX Tax portion of monies wagered retained by the State of Oklahoma from parimutuel wagering.

PER CAPITA Per capita, total wagers divided by total attendance.

PINTO HORSE RACING The form of horse racing in which each participating horse is a Pinto horse registered with the Pinto Horse Association of American, Inc., or any successor organization and mounted by a Jockey.

PURSES Portion of the takeout retained by horsemen from pari-mutuel wagering as determined by Oklahoma Statutes.

QUARTER HORSE RACING The form of horse racing in which each participating horse is a Quarter Horse registered with the American Quarter Horse Association or any successor organization, mounted by a Jockey, and engaged in a race on the flat.

RACE DAY A day during which horse races are conducted.

RACE MEETING The entire period of time not to exceed twenty (20) calendar days separating any race days for which an organization license has been granted to a person by the Commission to hold horse racing where a pari-mutuel system of wagering is conducted.

SIMULCAST Means audio-visual transmission of a race meeting to off-track betting systems for the purpose of accepting wagers on the results of horse racing events. May include the transmission of pari-mutuel wagering odds, amounts wagered and the payoffs of such events, and other horse racing programming relating to the racehorses or participants.

SIMULCAST DAYS Days when the organization licensee is not conducting live racing, the licensee may accept wagers on the results of not more than six out-of-state full racing programs.

STATE AUDITOR FEE The State Auditor and Inspector receives one-tenth of one percent (1/10th of 1%) of total monies wagered at the racing enclosure on out-of-state simulcast races as well as OTW facilities on all races.

THOROUGHBRED HORSE RACING The form of horse racing in which each participating horse is a Thoroughbred horse registered with The Jockey Club or any successor organization, mounted by a Jockey, and engaged in races on the flat.

UNCLAIMED TICKETS Tickets must be cashed within sixty (60) days after their purchase. Any unclaimed proceeds will be deposited into the Oklahoma Breeding Development Fund Special Account on a calendar quarterly basis.

WIN, PLACE, SHOW (WPS) The total wagers under the pari-mutuel system on any horse in a particular race to finish first, second, or third.



OFFICE OF THE STATE AUDITOR AND INSPECTOR 2300 N. LINCOLN BOULEVARD, ROOM 100 OKLAHOMA CITY, OK 73105-4896

WWW.SAI.STATE.OK.US